

ViewPoint Server Ports and Protocols

Introduction

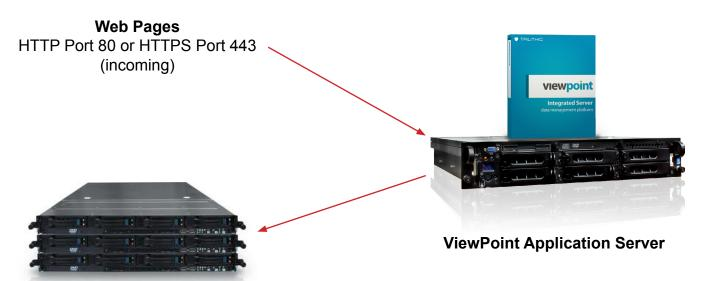
The purpose of this document is to provide a detailed description of the ViewPoint server ports and protocol requirements for all devices connecting to the system, including a visual reference for how the devices interact with each ViewPoint module.





1 Outside Connections





Remote MS SQL Server Database (optional)
TCP Port 1433
(outgoing)







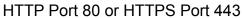
New DSP Family (180, 360, 720, 1G DSP)

HTTP Port 80 or HTTPS Port 443 (incoming)





Original DSP Family (860 DSP, DSPi)





ViewPoint now supports New DSP Family meter connections on a separate user-defined port. For example, port 443 can be opened for internal connections only, to limit access to the webpages, and port 24443 can be configured for external meter connections.




The 860 DSP or 860 DSPi must have a network address that is directly accessible by the server, e.g. either an internet (DOCSIS) address or on the same LAN (and connecting to ViewPoint using the LAN address, not the internet address), not going through a proxy or on a private local subnet.









RPM Module

9581 SST Headend Return Monitor TCP Port 24007 (outgoing)

4 MPI Module



VIEWPOINT

MPI Module
for MIB performance indexing

MPI Module

CMTS
UDP Port 161 (outgoing)







Remote Headend Analyzer TCP Port 24007 (outgoing) UDP Port 161 (outgoing)





For Additional Help, Contact Trilithic Applications Engineering 1-800-344-2412 or 317-895-3600

support@trilithic.com or www.trilithic.com