

The Ranger

The Ranger is full-featured solution, including detailed synthesis and analysis capabilities. The T/Rx is a small-form-factor, portable transceiver that augments the Ranger's transmit and receive capabilities to generate and receive signals at remote locations. Each component has different capabilities that support the overall objective of dominating the EMS.

The Ranger is typically operated at a Command Post (CP) or Tactical Operations Center (TOC) to monitor and record the EMS that the CP or TOC radiates. Additionally, Ranger can analyze the EMS to determine interference or possible conflicts in the environment. Recordings and synthetic waveforms made on a Ranger system can be modified or edited for playback into the EMS for obfuscation, training, or denial missions. The recordings and synthetic waveforms can also be transferred to a T/Rx system via network connections. T/Rx units can then replay the recordings or synthetic waveforms across various geospatial locations. The Ranger can also analyze recordings made from T/Rx systems that are scattered across the area of operation. Recordings from T/Rx units can be transported back to Ranger, via network connections, for analysis, processing and redistribution.





The VIAVI Ranger


Benchtop systems with high-power processing for live analysis or offline processing to create and distribute mission sets for remote T/Rx systems.

Ranger Key Features

- Transmitter and receiver frequency coverage from 1 MHz to 6 GHz, with options up to 44 GHz
- Standard 200 MHz instantaneous signal bandwidth, with options up to 1 GHz
- Modular platform provides flexibility to create custom configurations
- Signal WorkShop™ software provides powerful tools for EMS analysis, synthesis, recording, and playback
- Intuitive User Interface simplifies complex EMS analysis, generation, and obfuscation tasks
- Mass waveform storage memory provides hours of recording and playback at full signal bandwidth
- Interfaces with Ranger Sequencer software to schedule transmissions and recordings on multiple Ranger and T/Rx units

T/Rx System (Manpack Configuration)

Rugged, all-weather systems with modular amplifier, optional battery power, and network connectivity is suited for collaborative remote operations.



Manpack Frame – can be replaced for fixed installation, vehicle mount, and other configurations

Software Defined Transceiver – networked transceiver device including two receivers and two low-power transmitters

Power Amplifier – can be stacked and daisy chained to provide high-power configurations

Fan Assemblies – software controlled to reduce noise and field replaceable to reduce down time

Battery Case – encloses and protects one to three BB-2590 (or equivalent) batteries that can be hot swapped to reduce down time



The T/Rx

The T/Rx is a small form factor, portable transceiver that compliments the Ranger system with similar monitoring, recording, and transmit capabilities. With its small size, configurable power amplifier, and optional battery power, the T/Rx is suited for remote operation away from the main CP or TOC sites. Recordings and synthetic waveforms, created with Ranger, can be transmitted into the EMS, using T/Rx units, to increase signal density and clutter to confuse adversary receivers and operators. T/Rx's ability to receive and record the EMS at the tactical edge and transport it back to Ranger for detailed analysis and processing at the CP or TOC provides greater understanding of the operational EMS at all echelons.

T/Rx Key Features

- Transmitter and receiver frequency coverage from 1 MHz to 18 GHz
- Up to 400 MHz instantaneous signal bandwidth
- Intuitive mobile device User Interface
- Compatible with Signal WorkShop signal waveform files used on the Ranger
- Can be operated from a mobile phone or tablet device directly connected to the T/Rx unit or remotely from any mobile device or computer on the network
- Interfaces with Ranger Sequencer software to schedule transmissions and recordings on multiple T/Rx units

- Flexible software defined radio architecture can be used for many applications
- Software Communications Architecture (SCA) framework enables rapid deployment of new features and applications
- Modular hardware separates the SDR from the power amplifier unit, allowing for customizable configurations
- Flexible mounting solutions for fixed installation as well as vehicle and dismount configurations
- Operates using standard BB-2590 batteries

Ranger and T/Rx

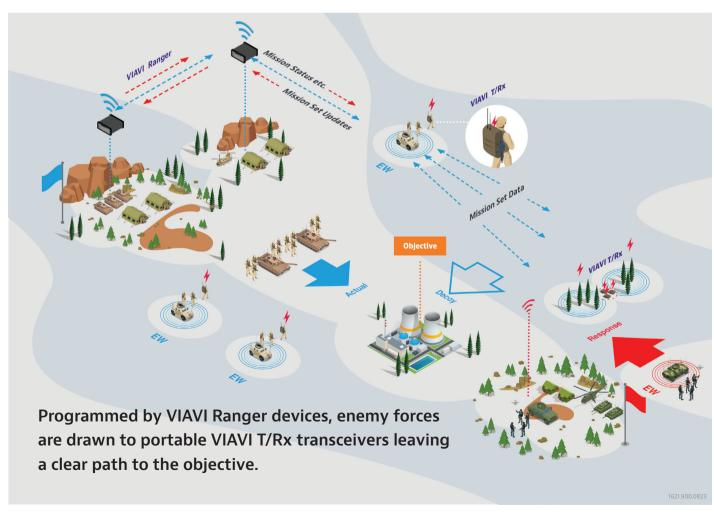
Distributed EMS Monitor/Record/Transmit Platform working together to assist commanders in understanding, exploiting, and dominating the EMS as events change.

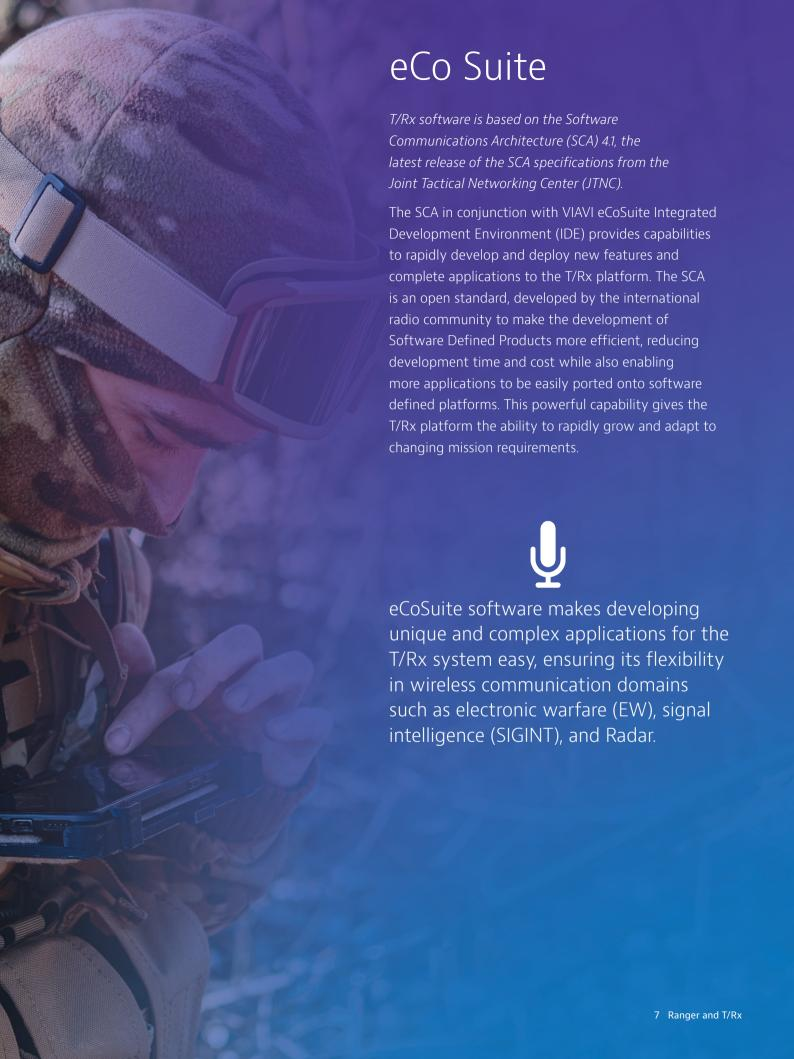
Passing recordings and synthetically generated waveforms from the Ranger to T/Rx units provides powerful capabilities to confuse adversary receivers by creating a false EMS at various geographical locations. Having networked reach-back capabilities to perform detailed analysis of remote T/Rx recordings on a Ranger is useful to multiple members of the command element at various echelons.

The combined capabilities to monitor, record, analyze, synthesize, and playback the Electromagnetic Spectrum, from the Command Post to the Tactical Edge, with one consolidated solution gives commanders control of the EMS to perform complex obfuscation missions. The combination of the Ranger and T/Rx Systems gives commanders an unparalleled ability to understand, control, exploit, and dominate the Electromagnetic Spectrum from anywhere in and around the Area of Operations.



The combined capabilities to monitor, record, analyze, synthesize, and playback the Electromagnetic Spectrum from one consolidated solution gives control of the EMS to the commanders to perform complex obfuscation missions.








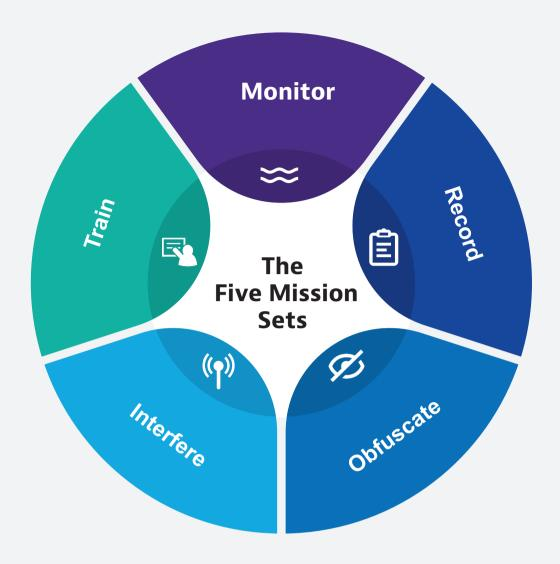
EMS Sequencer software provides tools to schedule transmit and record operations on networked Ranger and T/Rx units. This software presents an intuitive user interface to schedule activities by placing tasks on a timeline associated with each Ranger or T/Rx unit.

Each task can be associated with a waveform file, gain/power level, frequency, number of iterations, and other parameters needed to create a complex vignette. When executed, EMS Sequencer coordinates the transfer of all required files and parameters while coordinating each task with precision timing.

When used with EMS Sequencer software, Ranger and T/Rx can be automated to create and monitor realistic and dynamic electromagnetic environments for obfuscation and training.







- **Monitor** the EMS environment for unknown and friendly RF signatures, informing stakeholders/commanders of their effects on it over time.
- **Record**, analyze and catalogue a library of RF signals of interest (SOIs) for use in other tests or exercises.
- Obfuscate RF signatures to exercise equipment functions or confuse enemies by concealing the location and capability of maneuver elements.
- Interfere with RF systems to test robustness of equipment or deny adversary use of communication systems.
- **Train** commercial technicians and EW soldiers using real-world SOIs, exercising operator skills and equipment capabilities.

Ranger Specifications

| 6 GHz Vector Signal Generator | |
|-------------------------------|----------------------------------|
| Number of Channels | Configurable ¹ |
| Frequency Range | 100 kHz to 6 GHz |
| Instantaneous Bandwidth | 200 MHz |
| Output Power | |
| RF Output Port | +10 dBm to -125 dBm |
| RF Duplex Port | -20 dBm to -150 dBm |
| Playback Time ^{2, 3} | |
| Local Storage | 2 seconds |
| 9.6 TB Storage Module | 2.6 hours |
| 12.8 TB Storage Module | 3.5 hours |
| 6 GHz Vector Signal Analy | yzer |
| Number of Channels | Configurable ¹ |
| Frequency Range | 100 kHz to 6 GHz |
| Instantaneous Bandwidth | 200 MHz |
| Maximum Input Power | |
| RF Input Port | +10 dBm |
| RF Duplex Port | +40 dBm |
| Record Time ^{2, 3} | |
| Local Storage | 2 seconds |
| 9.6 TB Storage Module | 2.6 hours |
| 12.8 TB Storage Module | 3.5 hours |
| 30 GHz Vector Signal Ana | lyzer |
| Number of Channels | Configurable ¹ |
| Frequency Range | 1 MHz to 30 GHz |
| Instantaneous Bandwidth | 200 MHz |
| Maximum Input Power | |
| RF Input Port | +10 dBm |
| RF Duplex Port | +40 dBm |
| Record Time ² | |
| Local Storage | 2 seconds |
| 9.6 TB Storage Module | 2.6 hours |
| 12.8 TB Storage Module | 3.5 hours |
| General | JIS NOUIS |
| Centerun | 432 mm (w), 177 mm (h), |
| Dimensions | 435 mm (d) |
| | 17 in (w), 7 in (h), 17.1 in (d) |
| Weight | 1 (1) |
| 6 GHz/6 GHz Single VST | 18.5 kg (40.8 lb) |
| 6 GHz/30 GHz Single VST | 19.7 kg (43.4 lb) |
| Operating Temperature | 0°C to 50°C |
| Storage Temperature | -40°C to 71°C |
| - storage remperature | 10 0 00 / 1 0 |

| Humidity | 50% at 40°C (MIL-PRF-28800F) |
|------------------|------------------------------------|
| Altitude | 3000 m |
| Functional Shock | 30 G (MIL-PRF-28800F) |
| Random Vibration | 5 Hz to 500 Hz (MIL-PRF-28800F) |

¹ Multiple vector signal transceiver modules may be installed. The number of generators and analyzers must match.

T/Rx Specifications

| Vector Signal Generator | | |
|-------------------------------|--------------------------------------|--|
| Number of Channels | 2 | |
| Frequency Range | 1 MHz to 18 GHz | |
| Instantaneous Bandwidth | 400 MHz | |
| Output Power | +13 dBm to -57 dBm | |
| Playback Time ^{1, 2} | 25 minutes | |
| Vector Signal Analyzer | | |
| Number of Channels | 2 | |
| Frequency Range | 1 MHz to 18 GHz | |
| Instantaneous Bandwidth | 400 MHz | |
| Maximum Input Power | +20 dBm | |
| Record Time ^{1, 2} | 25 minutes | |
| Power Amplifier | | |
| Frequency Ranger | | |
| PA1 | 1 MHz to 30 MHz | |
| PA2 | 20 MHz to 800 MHz | |
| PA3 | 800 MHz to 6 GHz | |
| PA4 | 6 GHz to 18 GHz | |
| Output Power | | |
| PA1 | TBD | |
| PA2 | 50 W | |
| PA3 | 20 W | |
| PA4 | TBD | |
| General | | |
| Dimensions | See Drawings | |
| Weight | See Table | |
| | MIL-STD-810H 502.7 | |
| Operational Temperature | Procedure II Operation | |
| | -30°C to 60°C | |
| Chausana Tanan | MIL-STD-810H 502.7 | |
| Storage Temperature | Procedure I Storage -40°C to 70°C | |
| | -40 C t0 /0 C | |

 $^{^{\}rm 2}$ Stated at maximum bandwidth. Record time increases linearly with reduced bandwidth.

³ Playback and Record times are shared from a single data storage module.

T/Rx Specifications (continued)

| Humidity MIL-STD-810H paragraph 507.6: Hot-humid (Cycle B3) for non- hazardous items MIL-STD-810H paragraph 500.6: 4,600 m (15,000 ft) for operation/air carriage MIL-STD-810H paragraph | | |
|---|--------------|----------------------------|
| Altitude (Cycle B3) for non- hazardous items MIL-STD-810H paragraph for operation/air carriage MIL-STD-810H paragraph | Humidity | MIL-STD-810H paragraph |
| Altitude (Cycle B3) for non- hazardous items MIL-STD-810H paragraph 500.6: 4,600 m (15,000 ft) for operation/air carriage | | 507.6: Hot-humid |
| Altitude MIL-STD-810H paragraph 500.6: 4,600 m (15,000 ft) for operation/air carriage MIL-STD-810H paragraph | | (Cycle B3) for non- |
| Altitude 500.6: 4,600 m (15,000 ft) for operation/air carriage | | hazardous items |
| for operation/air carriage MII-STD-810H paragraph | Altitude | MIL-STD-810H paragraph |
| MII-STD-810H paragraph | | 500.6: 4,600 m (15,000 ft) |
| Shock MIL-STD-810H paragraph | | for operation/air carriage |
| Shock | Shock | MIL-STD-810H paragraph |
| 516.8: 40 G/11 ms | | 516.8: 40 G/11 ms |
| MIL-STD-810H paragraph | Transit Drop | MIL-STD-810H paragraph |
| 516.8: Procedure IV | | 516.8: Procedure IV |

| Vibration | MIL-STD-810H paragraph 514.8: Minimum Integrity |
|--------------------|---|
| Ingress Protection | MIL-STD-810H paragraph 512.6: (Dust tight, Liquid immersion 1 meter/ 30 minutes) |
| Fungus | MIL-STD-810H paragraph 508.8 |
| Salt Fog | MIL-STD-810H paragraph 509.7 |
| EMI/RFI | MIL-STD-461 |

¹ Stated at maximum bandwidth. Record time increases linearly with reduced bandwidth.

T/Rx Weights

| Module Weight | |
|--------------------------------|------------------|
| Software Defined | E 2 kg (11 6 lb) |
| Transceiver | 5.3 kg (11.6 lb) |
| Power Amplifier 1 | TBD |
| Power Amplifier 2 | 5.5 kg (12.1 lb) |
| Power Amplifier 3 | 5.7 kg (12.5 lb) |
| Power Amplifier 4 | TBD |
| Fan Assembly | 0.5 kg (1.0 lb) |
| Battery Case | 1.2 kg (2.6 lb) |
| Backpack Kit ¹ | 5.0 kg (11.0 lb) |
| Battery (BB-2590) ² | 1.4 kg (3.2 lb) |

¹ Manpack kit includes backpack, UI device, cables, and antennas.

T/Rx Example Configuration Weights

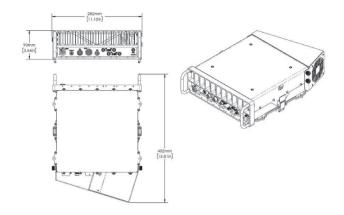
| Example Configuration Weight ¹ | |
|---|-------------------|
| Base Manpack (no PA) | 11.9 kg (26.2 lb) |
| Manpack with PA 2 | 17.8 kg (39.3 lb) |
| Manpack with PA 3 | 18.1 kg (39.8 lb) |
| Fixed Installation (no PA) | |
| No Battery Case | 5.7 kg (12.6 lb) |
| With Battery Case | 6.9 kg (15.2 lb) |
| Fixed Installation (with PA 2) | |
| No Battery Case | 11.7 kg (25.7 lb) |
| With Battery Case | 12.8 kg (28.3 lb) |
| Fixed Installation (with PA 3) | |
| No Battery Case | 11.9 kg (26.2 lb) |
| With Battery Case | 13.1 kg (28.8 lb) |

¹ The battery case will enclose 1 to 3 BB-2590 batteries. The weight of batteries not included in the example configuration weights.

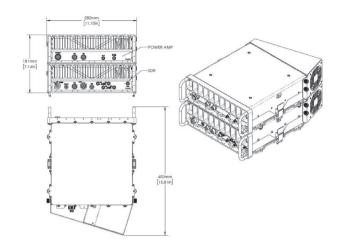
² Playback and Record times are shared from a common memory module.

² VIAVI Solutions does not supply the BB-2590 batteries.

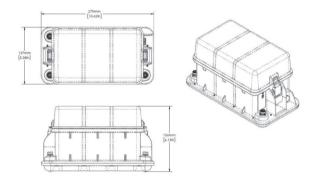
SDT Module (The Power Amp is identical in size)



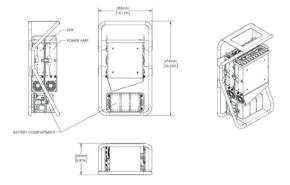
SDT and Power Amp Modules Mounted Together



Battery Compartment



SDT, Power Amp and Battery Compartment Mounted on Frame





Contact Us +1 800 835 2352 avcomm.sales@viavisolutions.com

To reach the VIAVI office nearest you, visit viavisolutions.com/contact.

© 2023 VIAVI Solutions Inc.
Product specifications and descriptions in this document are subject to change without notice.
Patented as described at viavisolutions.com/patents ranger-trx-br-avi-nse-ae
30193941 900 1123