T-BERD/MTS 5800 Portable Network Tester



QUICK CARD

Using the Android Mobile Tech App

This quick card outlines how to use the Mobile Tech App (MTA) on an Android smartphone or tablet to download and email test reports.

ENABLE BLUETOOTH ON THE T-BERD 5800

- 1. Tap the System icon at the top of the screen
- 2. Tap the Bluetooth Icon
- Files Removable Storage Bluetooth

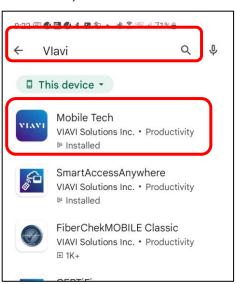
 Files Region Display Remote Upgrade

 Test Set Lock Audio System Info StrataSync Video Player
- 3. Check "Enable Bluetooth"
- 4. Check "Allow other devices"




LAUNCH THE MOBILE TECH APP ON ANDROID

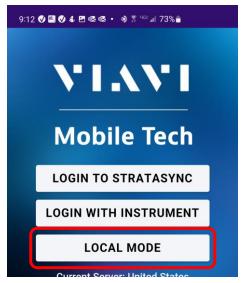
1. From the Google Play Store, search for "Viavi".



2. Install and Open the Viavi **Mobile Tech** app.



Select [LOCAL MODE].



T-BERD/MTS 5800 Portable Network Tester



QUICK CARD

PAIR ANDROID WITH T-BERD 5800

- In the Mobile Tech app, the T-BERD 5800 appears under "Other Devices"
 - Mobile Tech

 STRATASYNC NO INSTRUMENT

 No Instrument Connected

 Enter an IP for Manual Connection CONNECT

 Other Devices

 VIAVI-ONA-800-a02eaf CONNECT

 NSC-100 CONNECT

 VIAVI-tb5800-939bb2 CONNECT
- 2. Press [CONNECT] and select "Pair" from MTA app.
 - Pair with VIAVI-tb5800-939bb2?

 Bluetooth pairing code
 966170

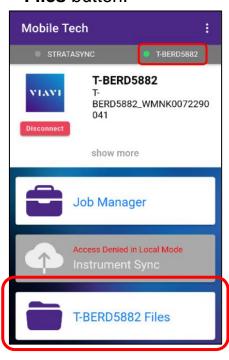
 Allow access to your contacts and call history

 Cancel Pair
- 3. Select "**Pair**" on the T-BERD 5800.




DOWNLOAD REPORT(S) FROM THE T-BERD

4. Press the **T-BERD58xx Files** button.



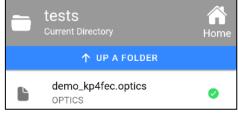
5. Select the "bert" folder.



6. Select the "**tests**" subfolder.



- 7. Press a down-arrow to download the test report.
- A green checkmark indicates the file has been downloaded.



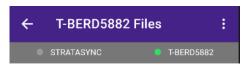
T-BERD/MTS 5800 Portable Network Tester



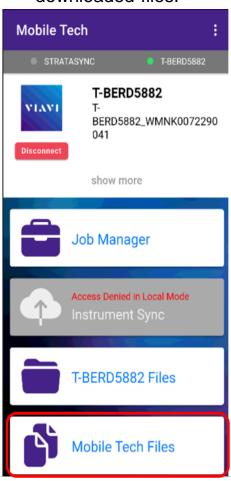
QUICK CARD

EMAIL THE TEST REPORT

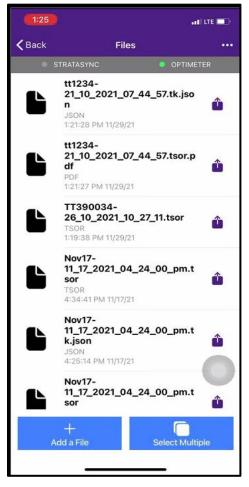
 To email a file from the Mobile Tech app, press <Back to return to main menu.



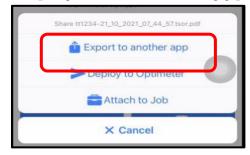
 Press [Mobile Tech Files] to view downloaded files.



3. Press the up-arrow next to the desired file.



4. In pop-up, choose [Export to another app]



Select preferred method to send file: email, text, etc.



6. Send the file using the selected application.

© 2022 VIAVI Solutions, Inc, Product specifications and descriptions in this document are subject to change without notice. Patented as described at viavisolutions.com/patents Contact Us +1 844 GO VIAVI (+1 844 468-4284)